Single Bolus + Short Infusion.

Convenient pre-mixed formats with room temperature storage.

Aggrastat® (tirofiban hydroch 5 mg per 100 m

NDC 25208-007 Distributed by Somerset, N.

(apir

SAGE:

isert.

Sions

3-86°F)

dm

(eruture)

Manufactur by Emerger Aggrastat[®] Baltimore, (tirofiban hydrochloride) Injedu 3.75 mg per 15 mL (250 mg per (Jm red per mL)

NDC 25208-001-04 Component Distributed by Medicure Pharma Somerset, NJ 08873 USA Manufactured for Medicure Interio by Emergent BioSolutions Baltimore, MD 21230 USA See carton for storage instruction

nt #1003

Class IA recommended in the ACC/AHA/SCAI guidelines.^{1,2}

Save up to 50% on per-patient drug acquisition costs.



IA

S

AGGR \STAT®

(tirofiban hydrochloride) Injection

1. Amsterdam EA et al. J Am Coll Cardiol 2014;64:2645-2687

2. Levine GN et al. J Am Coll Cardiol 2011;58:e44-e122

CORONARY ARTERY DISEASE

Original Studies

Predictors of Long-Term Outcomes after Bypass **Grafting Versus Drug-Eluting Stent Implantation for** Left Main or Multivessel Coronary Artery Disease

Mineok Chang,¹ MD, Cheol Whan Lee,^{2*} MD, PhD, Jung-Min Ahn,² MD, Rafael Cavalcante,³ MD, PhD, Yohei Sotomi,⁴ MD, Yoshinobu Onuma,³ MD, PhD, Minkyu Han,⁵ PhD, Seong-Wook Park,² MD, PhD, Patrick W. Serruys,^{3,6} MD, PhD, and Seung-Jung Park,² MD, PhD

> Background: We assessed predictors of long-term outcomes after coronary artery bypass grafting (CABG) versus those after percutaneous coronary intervention (PCI) with drug-eluting stents (DES) in 3,230 patients with left main or multivessel coronary artery disease (CAD). Methods and Results: Data were pooled from the BEST, PRECOMBAT, and SYNTAX trials. Age, chronic kidney disease, chronic obstructive lung disease, left ventricular dysfunction, and peripheral arterial disease (PAD) were common predictors of all-cause mortality. Diabetes mellitus, previous myocardial infarction (MI), and SYNTAX score were independent predictors of all-cause mortality in the PCI group, but not in the CABG group. In the CABG group, age was the only risk factor for MI; left ventricular dysfunction, hypertension, and PAD were risk factors for stroke. On the other hand, in the PCI group, incomplete revascularization and previous MI were risk factors for MI; age and previous stroke for stroke. In addition, chronic kidney disease significantly correlated with a composite outcome of death, MI, or stroke in the CABG group, and incomplete revascularization and previous MI in the PCI group. Conclusions: Simple clinical variables and SYNTAX score differentially predict long-term outcomes after CABG versus those after PCI with DES for left main or multivessel CAD. Those predictors might help to guide the choice of revascularization strategy. © 2017 Wiley Periodicals, Inc.

> Key words: coronary artery bypass grafting; drug-eluting stents; left main coronary artery disease; multivessel coronary artery disease

Additional Supporting Information may be found in the online Conflict of interest: Nothing to report. version of this article.

- ¹Seoul St. Mary's Hospital, The Catholic University of Korea, Seoul, Korea
- ²Heart Institute, University of Ulsan College of Medicine, Asan Medical Center, Seoul, Korea

³Erasmus University Medical Center, Rotterdam, Netherlands

⁴Academic Medical Center, University of Amsterdam, Netherlands ⁵Division of Biostatistics, University of Ulsan, Asan Medical Center, Seoul, Korea

*Correspondence to: Cheol Whan Lee, Division of Cardiology, Heart Institute, Asan Medical Center, University of Ulsan, 88, Olympic-ro 43-gil, Songpa-gu, Seoul 138-736, Korea. E-mail: cheolwlee@amc. seoul.kr

Received 17 October 2016; Revision accepted 19 December 2016

DOI: 10.1002/ccd.26927 Published online 23 January 2017 in Wiley Online Library (wileyonlinelibrary.com)

⁶Imperial College of London, International Center for Circulatory Health, London, United Kingdom

Contract grant sponsor: CardioVascular Research Foundation, Seoul, Korea.

178 Chang et al.

INTRODUCTION

Both coronary artery bypass grafting (CABG) and percutaneous coronary intervention (PCI) with drug-eluting stents (DES) are effective revascularization strategies for patients with left main or multivessel coronary artery disease (CAD) [1–3]. Over the past decades, both therapies have significantly evolved and improved safety and efficacy. Several randomized controlled trials have compared the relative advantages of both strategies in managing left main or multivessel CAD [4-12]. However, controversy regarding the optimal revascularization strategy for such patients exists, and the choice between CABG and PCI in routine clinical practice is often not straightforward. The identification of variables associated with long-term outcomes after CABG or PCI might aid for the choice of revascularization strategy. In the present study, pooled analysis of data from the BEST, PRECOMBAT, and SYNTAX trials was performed to identify the factors that favor CABG or PCI as the preferred revascularization approach in patients with left main or multivessel CAD.

METHODS

Study Population

A brief summary of the three multicenter trials is presented [4,5,8]. The SYNTAX recruited patients in Europe and the United States. The BEST recruited patients in Asia, and the PRECOMBAT recruited in the Korea. The SYNTAX trial included 1,800 patients with three-vessel and/or left main CAD and used paclitaxeleluting stents for PCI; the PRECOMBAT trial included 600 patients with left main CAD and used sirolimuseluting stents for PCI; the BEST trial included 880 patients with two- or three-vessel CAD and used everolimus-eluting stents for PCI. In all three trials, patients eligible for both CABG and PCI were randomized to be treated with either strategy. Among these patients, we identified 3,230 patients who had actually undergone either CABG (n = 1,538) or PCI with DES (n = 1.692).

Data Collection and Predictor Variables

Protocol with pre-specified outcomes and a common set of baseline variables were determined by the principal investigators for each trial (SJP and PWS). Data from each trial were merged at the coordinating institution (Asan Medical Center, Seoul, Korea). An independent clinical event committee blinded to the randomization adjudicated all end points in each study. The pooled database was checked for completeness and consistency by responsible investigators (MC and JMA) from the Asan Medical Center.

Catheterization and Cardiovascular Interventions DOI 10.1002/ccd.

Published on behalf of The Society for Cardiovascular Angiography and Interventions (SCAI).

Predictor variables included demographics; clinical history (chronic kidney disease [serum creatinine >200 μ mol/ L], previous myocardial infarction (MI), previous stroke, peripheral artery disease, and previous PCI); risk factors (diabetes mellitus, hypercholesterolemia, hypertension, and smoking status); angiographic and echocardiographic findings (number of diseased vessels, left main CAD, SYNTAX score, and left ventricular ejection fraction); procedural variables (types of DES, number of stents, length of the stented segment, number of grafts), and EuroSCORE. Unless specified, the definitions used for variables in each study were adopted for this analysis.

Definitions and Outcome Measures

Clinical outcomes were death from any cause; MI; stroke; and a composite of death from any cause, MI, or stroke. Previously reported definitions from each study were used for individual clinical outcomes.

Statistical Analyses

Data was analyzed based on the actual treatment that each patient had received. Time-to-event outcomes were analyzed by using Kaplan-Meier method; between-group differences were assessed using logrank test. The treatment effect was separately estimated for each trial and was combined to provide an overall estimation. A likelihood-ratio test was performed to assess data homogeneity, and the assumption of homogeneity was not violated (P = 0.248). The Cox proportional hazards model was adopted to determine predictors of long-term outcomes. Expected predictors were selected from the merged database; most variables were >99% complete. However, left ventricular ejection fraction was missing for 21.8% of patients in the CABG group, and 22.3% in the PCI group. Missing values were imputed with the median value of left ventricular ejection fraction after data stratification by treatment groups and using a combination of other risk factors (sex, hypertension, and previous MI) [13]. All reported *P*-values are two-sided; *P*-values of <0.05 were considered statistically significant. Statistical analyses were performed using SPSS (version 18.0, SPSS, Chicago, IL).

RESULTS

Study Population

The study population comprised 3,230 patients (98.5% of the total cohort) who were actually treated with either CABG or PCI with DES. Baseline characteristics were well matched between the groups (Table I). The median age was 65.0 years; 75.9% of the patients were men, and 32.3% had diabetes mellitus. The index event was stable angina in 60.7% of the

	-	
	CABG	PCI
Variables	(n = 1,538)	(n = 1,692)
Age (years)	64.4 ± 9.7	64.4 ± 9.7
Men	1,198 (77.9%)	1,255 (74.2%)
Body mass index (kg/m ²)	26.5 ± 4.1	26.5 ± 4.4
Current smoker	342 (22.3%)	356 (21.0%)
Diabetes mellitus	484 (31.5%)	558 (33.0%)
Hypercholesterolemia	983 (64.3%)	1,082 (64.2%)
Hypertension	584 (38.0%)	579 (34.2%)
Clinical presentation		
Stable angina	933 (60.7%)	1,029 (60.8%)
Acute coronary syndrome	605 (39.3%)	663 (39.2%)
Previous PCI	73 (4.7%)	80 (4.7%)
Previous MI	329 (21.5%)	327 (19.4%)
Previous stroke	74 (5.9%)	73 (5.4%)
Peripheral arterial disease	109 (7.1%)	112 (6.6%)
CKD (serum Cr $\ge 200 \ \mu mol/L$)	22 (1.4%)	19 (1.1%)
Chronic obstructive lung disease	91 (5.9%)	88 (5.2%)
Left ventricular ejection fraction	59.3 ± 10.9	59.1 ± 12.0
Extent of CAD		
Left main CAD	679 (40.1%)	614 (39.9%)
Mutivessel CAD	1,013 (59.9%)	924 (60.1%)
EuroSCORE	3.4 ± 2.4	3.3 ± 2.4
SYNTAX score	27.6 ± 10.6	26.4 ± 10.4
Complete revascularization	1,015 (66.8%)	968 (57.2%)
Number of stents		3.9 ± 2.1
Length of stented segment (mm)		81.2 ± 44.8
Number of arterial grafts	1.7 ± 0.8	
Follow-up (years)	4.4 ± 1.3	4.5 ± 1.3

TABLE I. Baseline Patient Characteristics by Study Group

Percentages are based on the number of non-missing values.

CABG, coronary artery bypass grafting; CAD, coronary artery disease; CKD, chronic kidney disease; Cr, creatinine; PCI, percutaneous coronary intervention; MI, myocardial infarction.

patients, and acute coronary syndrome in 39.3%. Left main CAD was the site of lesion in 40% of the patients; 60% had multivessel CAD. The median follow-up duration was 59.2 (interquartile range: 53.8 - 60.3) months.

Similar Predictors

Predictors of long-term outcomes on univariate and multivariate analyses are presented in Tables II and III, and Supporting Information Tables SI–SIV. Several predictive variables were common in both the CABG and PCI groups. Age, chronic kidney disease, chronic obstructive lung disease, left ventricular dysfunction (left ventricular ejection fraction <40%), and peripheral artery disease were independent predictors of death from any cause in both groups. Similarly, these variables, except for chronic kidney disease, were independently related to a composite outcome of death, MI, or stroke in both groups (Table III). There were no common predictors of MI and stroke in the CABG and PCI groups.

Disparate Predictors

Diabetes mellitus, previous MI, and the SYNTAX score were independently related to death from any cause in the PCI group, but not in the CABG group (Table II, Fig. 1). Chronic kidney disease was an independent predictor of a composite outcome of death, MI, or stroke in the CABG group and complete revascularization and previous MI in the PCI group (Table III). A composite outcome was similar between the two groups in patients with chronic kidney disease but favored CABG over PCI in those without chronic kidney disease (Fig. 2A). In the CABG group, age was the only risk factor for MI; left ventricular dysfunction, hypertension, and PAD accounted for the risk of stroke (Table II). On the other hand, in the PCI group, incomplete revascularization and previous MI were the risk factors for MI (Fig. 2B); age and previous stroke were predictors of stroke. The incidence of stroke was numerically higher after CABG than after PCI in patients without previous stroke, whereas an inverse association was observed among patient with previous stroke (Fig. 2C).

EuroSCORE Versus SYNTAX Score

In the CABG group, death from any cause was significantly related to the EuroSCORE (hazard ratio [HR]: 1.32; 95% confidence interval [CI], 1.24-1.40; P < 0.001), but not to the SYNTAX score (P = 0.541). In the PCI group, however, both the EuroSCORE (HR: 1.27; 95% CI, 1.21 - 1.33; P < 0.001) and the SYN-TAX score (P = 0.004) were independent predictors of death from any cause. In patients with high SYNTAX scores, all-cause mortality was significantly lower with CABG than with PCI (HR: 0.66; 95% CI, 0.45 – 0.97; P = 0.034) (Fig. 1). The difference in all-cause mortality between the two groups decreased in patients with intermediate SYNTAX scores (HR: 0.80; 95% CI, 0.55 - 1.16; P = 0.237) and reversed in those with low SYNTAX scores (HR: 1.25; 95% CI, 0.81-1.93; P = 0.307).

DISCUSSION

Among patients with left main or multivessel CAD, some clinical variables such as age, chronic obstructive lung disease, left ventricular dysfunction, or peripheral artery disease were common predictors of long-term outcomes in both CABG and PCI groups. The others appeared to differentially influence the long-term outcomes after CABG compared to those after PCI with DES. Diabetes mellitus, previous MI, and the SYN-TAX score were significantly related to the long-term mortality after PCI with DES. Previous MI was a key determinant of MI after PCI with DES. Similarly,

Catheterization and Cardiovascular Interventions DOI 10.1002/ccd.

Published on behalf of The Society for Cardiovascular Angiography and Interventions (SCAI).

180 Chang et al.

TABLE II.	Multivariate	Predictors	of Death,	Myocardial	Infarction, or Stroke	Э
-----------	--------------	------------	-----------	------------	-----------------------	---

Variables	CABG			PCI with DES		
	HR	95% CI	<i>P</i> -value	HR	95% CI	P-value
Death from any cause						
Age	1.07	1.05-1.10	< 0.001	1.07	1.05-1.09	< 0.001
CKD	3.87	1.87-8.10	< 0.001	2.74	1.26-5.95	0.011
Chronic obstructive lung disease	2.14	1.28-3.57	0.004	1.93	1.20-3.09	0.007
$LVEF \ge 40\%$	0.42	0.23-0.76	0.004	0.45	0.25-0.80	0.007
PAD	2.84	1.85-4.37	< 0.001	2.38	1.56-3.63	< 0.001
Diabetes mellitus				1.47	1.08-2.02	0.015
Previous MI				1.86	1.34-2.57	< 0.001
SYNTAX scores						0.018
low vs. high				0.58	0.39-0.88	0.010
intermediate vs. high				0.96	0.68-1.37	0.819
Myocardial infarction						
Age	1.04	1.00-1.07	0.027			
Complete revascularization				0.64	0.44-0.93	0.020
Previous MI				2.48	1.68-3.67	< 0.001
Stroke						
Age				1.07	1.03-1.12	0.001
Previous stroke				3.26	1.26-8.44	0.015
$LVEF \ge 40\%$	0.32	0.12-0.92	0.033			
Hypertension	3.20	1.34-7.66	0.009			
PAD	2.69	1.19-6.12	0.018			

CI, confidence interval; CKD, chronic kidney disease; DES, drug-eluting stent; HR, hazard ratio; LVEF, left ventricular ejection fraction; MI, myocardial infarction; PAD, peripheral arterial disease; PCI, percutaneous coronary intervention.

TABLE III.	Multivariate Predictors of a Co	mposite Outcome of Death.	Myocardial Infarction, or Stroke

Variables	CABG			PCI with DES		
	HR	95% CI	P-value	HR	95% CI	P-value
Age	1.06	1.04-1.08	< 0.001	1.05	1.03-1.06	< 0.001
Chronic obstructive lung disease	1.74	1.10-2.74	0.018	1.67	1.10-2.53	0.016
LVEF > 40%	0.49	0.29-0.82	0.007	0.50	0.31-0.81	0.011
PAD	2.21	1.50-3.24	< 0.001	1.68	1.13-2.49	0.011
CKD	2.78	1.41-5.51	0.003			
Complete revascularization				0.78	0.61-0.99	0.043
Previous MI				1.96	1.51-2.54	< 0.001

CI, confidence interval; CKD, chronic kidney disease; DES, drug-eluting stent; HR, hazard ratio; LVEF, left ventricular ejection fraction; MI, myocardial infarction; PAD, peripheral arterial disease; PCI, percutaneous coronary intervention.

previous stroke was an important predictor of stroke after PCI with DES. In contrast, chronic kidney disease was an independent predictor of a composite outcome of death, MI, or stroke after CABG. These findings suggest that simple clinical variables and the SYNTAX score can help guide the revascularization strategy for patients with left main or multivessel CAD.

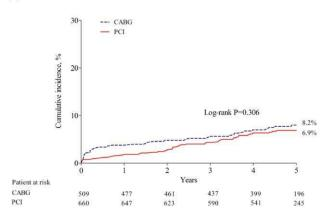
Age and major organ dysfunction are well-established predictors of mortality in patients with significant CAD undergoing CABG or PCI [4-17]. Likewise, in the present study, age, chronic kidney disease, chronic obstructive lung disease, and left ventricular dysfunction were independent predictors of long-term mortality after both CABG and PCI with DES. In fact, these variables are included in the EuroSCORE [14], and the EuroSCORE was validated for a reliable predictor of long-term mortality in both groups [18]. Major organ failure is undoubtedly the most powerful predictor of mortality irrespective of revascularization strategy, highlights the importance of comprehensive medical care for such patients. In this study, peripheral artery disease was also an independent predictor of the long-term mortality in both groups. It is certainly linked to cardiovascular morbidity and mortality, and even mild, asymptomatic peripheral artery disease has been shown to increase the risk of cardiovascular events [19,20]. Indeed, peripheral artery disease seems to be a marker of heavy atherosclerotic burden and is associated with an increased risk of mortality in both CABG and PCI groups, which calls for aggressive preventive and therapeutic interventions.

Robust data to guide the choice between CABG and PCI with DES among patients with left main or

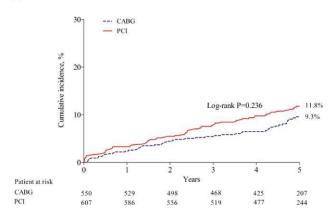
Catheterization and Cardiovascular Interventions DOI 10.1002/ccd.

Published on behalf of The Society for Cardiovascular Angiography and Interventions (SCAI).

(A) Low SYNTAX scores



(B) Intermediate SYNTAX scores



(C) High SYNTAX scores

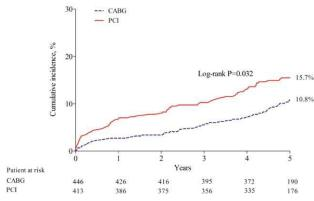
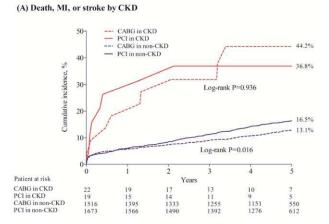
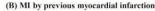
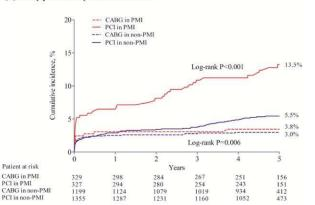


Fig. 1. Time-to-event curves for death from any cause by the SYNTAX subgroups. The cumulative incidence of death from any cause in patients with low SYNTAX scores (A), intermediate SYNTAX scores (B), and high SYNTAX scores (C) are shown. *P*-values were calculated using the log-rank test with all available follow-up data. Percentages denote 5-year event rates. CABG, coronary artery bypass grafting; PCI, percutaneous coronary intervention. [Color figure can be viewed at wileyonlinelibrary.com]







(C) Stroke by previous stroke

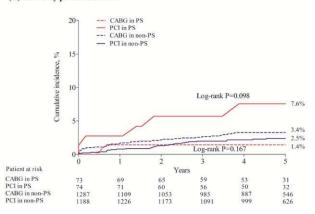


Fig. 2. Clinical outcomes by major clinical subgroups. Cumulative incidence of a composite outcome of death, MI, or stroke by chronic kidney disease (A), MI by previous MI (B), and stroke by previous stroke (C) are shown. *P*-values were calculated using the log-rank test with all available follow-up data, indicating significant difference between CABG and PCI. Percentages denote 5-year event rates. CABG, coronary artery bypass grafting; CKD, chronic kidney disease; PCI, percutaneous coronary intervention; MI, myocardial infarction; PS, previous stroke. [Color figure can be viewed at wileyonlinelibrary.com]

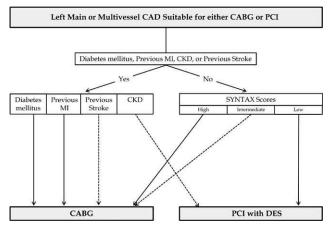


Fig. 3. Proposed algorithm of revascularization strategy for patients with left main or multivessel coronary artery disease. Solid lines indicate the preferred choice, and dotted lines indicate the better choice. CAD, coronary artery disease; CABG, coronary artery bypass grafting; CKD, chronic kidney disease; DES, drug-eluting stents; MI, myocardial infarction; PCI, percutaneous coronary intervention.

multivessel CAD are rather limited [15,16]. In the present analysis, diabetes mellitus, previous MI, and the SYNTAX score were differentially predictive of the long-term mortality after CABG and PCI with DES. These variables were independent determinants of longterm mortality in the PCI group but not in the CABG group, which may merit a more central role to guide the revascularization strategy. Diabetic patients have a greater burden of atherosclerosis and tend to have worse clinical outcomes following revascularization procedures than non-diabetic patients. CABG has been accepted as the preferred method of revascularization for multivessel disease over PCI, reflecting the results of the Bypass Angioplasty Revascularization Investigation trial [21] and the Future Revascularization Evaluation in Patients with Diabetes Mellitus: Optimal Management of Multivessel Disease trial [9]. In this regard, our findings are consistent with those of previous trials and support the survival advantage of CABG over PCI in diabetic patients with severe CAD. In addition, patients with previous MI remain at high risk of recurrent events and mortality [22,23]. CABG offers greater protection against MI than PCI [9,24]. In the present study, previous MI was an independent predictor of all-cause mortality as well as of MI in the PCI group but not in the CABG group. These findings suggest that just like diabetic multivessel disease, CABG is the preferred strategy for patients with previous MI and left main or multivessel CAD. The SYNTAX score was introduced to measure the complexity of CAD; higher SYNTAX scores are indicative of a more complex CAD [4,25–27]. In recent studies on the treatment of left main CAD, PCI compared with CABG had similar rates of death, MI, or stroke at 3 years in the

EXCEL trial [28], but higher rates of death, MI, stroke, or repeat revascularization at 5 years in the NOBLE trial [29]. Although the results were discordant with each other, these findings suggest that both treatments are valid options for patients with left main CAD. There were no significant interactions between SYNTAX scores and treatment effect regarding primary outcome in both trial. However, these findings were based on medium-term follow-up (median, 3 years) with different primary outcomes, and it should be cautiously interpreted. In our present analysis, the SYNTAX score was associated with worse long-term outcomes after PCI, but not after CABG, which is consistent with results from previous studies that showed that it did not affect the long-term outcomes after CABG [25-27]. Furthermore, in patients with high SYNTAX scores, CABG offered a survival advantage over PCI with DES. In those with low SYN-TAX scores, however, the relative risk of all-cause death was reversed, suggesting that PCI with DES is the preferred strategy in such patients.

Chronic kidney disease was a predictor of a composite outcome of death, MI, or stroke after CABG, but not after PCI. There was no difference with respect to a composite outcome of death, MI, or stroke between CABG and PCI in patients with chronic kidney disease. In a recent study conducted in patients with chronic kidney disease, CABG was associated with higher short-term risk of death, stroke, and repeat revascularization, whereas PCI with everolimus-eluting stent was related to a higher long-term risk of repeat revascularization and a similar risk of long-term mortality [30]. These findings suggest that PCI with DES is a better strategy than CABG for those with chronic kidney disease in left main or multivessel CAD. On the other hand, previous stroke was an independent predictor of stroke after PCI but not after CABG. In contrast to those without previous stroke, the incidence of stroke was a little bit higher in the PCI group than in the CABG group in patients with previous stroke. The reasons for this difference remain unclear, but it may be related to prolonged dual antiplatelet therapy after DES implantation. In general, potent antiplatelet therapy significantly increases the risk of stroke in patients with previous stroke [31-34]. Our findings suggest that CABG might be the better strategy than PCI with DES in patients with previous stroke. Incomplete revascularization was independently related to MI after PCI, but not after CABG. It may reflect higher atherosclerotic plaque burden and more advanced coronary artery disease that is less amenable to complete revascularization by PCI. However, the underlying mechanisms remain unclear and require further studies.

Selection of the optimal revascularization strategy is a clinical challenge. Several risk models have addressed

Catheterization and Cardiovascular Interventions DOI 10.1002/ccd.

Published on behalf of The Society for Cardiovascular Angiography and Interventions (SCAI).

this issue, but they are often not used in real-world practice perhaps due to their perceived complexity with multiple variables [35]. Current guideline recommendations are based on the extent of CAD or anatomical lesion complexity (the SYNTAX score) for selecting the revascularization strategy [1-3]. In the present pooled analysis of case-based data, we identified easily that clinical variables and the SYNTAX score may potentially aid decision making for the revascularization strategy. As proposed in Fig. 3, CABG may be preferred in patients with diabetes mellitus, previous MI, or high SYNTAX scores and can be considered for a better strategy in patients with previous stroke and intermediate SYNTAX scores. In contrast, PCI with DES may be preferred for patients with low SYNTAX scores and a better strategy for those with chronic kidney disease. However, our conclusions are based on indirect evidence, and the inferences drawn do not necessarily represent causal associations. Further studies are needed to draw definitive recommendations on the choice of the revascularization strategy for individual patients.

Several limitations of this study are noteworthy. First, the present analysis was derived from a broad population of patients with left main or multivessel CAD who were suitable for both CABG and PCI with DES, which may limit the generalizability of our findings. Further studies may be needed in selected patients with isolated left main CAD. Second, DES used in the PRECOMBAT and SYNTAX trials differs from the newer-generation DES used in the BEST trial. However, the type of DES was not found to be an independent predictor of long-term outcomes. Third, the definition of certain variables was slightly different across trials. However, this will not influence the results because patients were randomized to receive either strategy. Finally, the definition used for chronic kidney disease was serum creatinine level of >200 µmol/L because of the lack of data on the estimated glomerular filtration, and its effect on outcomes was based on small sample size. In addition, disaggregated data on previous stroke (ischemic or hemorrhagic) was unavailable. Nevertheless, the present analysis is the first to identify common and differential predictors of longterm outcomes after CABG and PCI with DES, in a similar patient population with left main or multivessel CAD.

CONCLUSION

In conclusion, simple clinical variables and the SYNTAX score were differentially predictive of longterm outcomes after CABG and PCI with DES in patients who had left main and multivessel CAD. These variables seem to be useful in decision-making regarding the revascularization strategy.

REFERENCES

- Levine GN, Bates ER, Blankenship JC, Bailey SR, Bittl JA, Cercek B, Chambers CE, Ellis SG, Guyton RA, Hollenberg SM, Khot UN, Lange RA, Mauri L, Mehran R, Moussa ID, Mukherjee D, Nallamothu BK, Ting HH. 2011 ACCF/AHA/ SCAI guideline for percutaneous coronary intervention: Executive summary: A report of the American College of Cardiology Foundation/American Heart Association Task Force on practice guidelines and the society for cardiovascular angiography and interventions. Circulation 2011;124:2574–2609.
- Hillis LD, Smith PK, Anderson JL, Bittl JA, Bridges CR, Byrne JG, Cigarroa JE, Disesa VJ, Hiratzka LF, Hutter AM, Jr, Jessen ME, Keeley EC, Lahey SJ, Lange RA, London MJ, Mack MJ, Patel MR, Puskas JD, Sabik JF, Selnes O, Shahian DM, Trost JC, Winniford MD. 2011 ACCF/AHA guideline for coronary artery bypass graft surgery: Executive summary: A report of the American College of Cardiology Foundation/American Heart Association Task Force on practice guidelines. Circulation 2011; 124:2610–2642.
- 3. Windecker S, Kolh P, Alfonso F, Collet JP, Cremer J, Falk V, Filippatos G, Hamm C, Head SJ, Jüni P, Kappetein AP, Kastrati A, Knuuti J, Landmesser U, Laufer G, Neumann FJ, Richter DJ, Schauerte P, Sousa Uva M, Stefanini GG, Taggart DP, Torracca L, Valgimigli M, Wijns W, Witkowski A. Authors/Task Force members. 2014 ESC/EACTS guidelines on myocardial revascularization: The task force on myocardial revascularization of the European Society of Cardiology (ESC) and the European Association for Cardio-Thoracic Surgery (EACTS) developed with the special contribution of the European Association of Percutaneous Cardiovascular Interventions (EAPCI). Eur Heart J 2014;35:2541–2619.
- 4. Serruys PW, Morice MC, Kappetein AP, Colombo A, Holmes DR, Mack MJ, Ståhle E, Feldman TE, van den Brand M, Bass EJ, Van Dyck N, Leadley K, Dawkins KD, Mohr FW, SYN-TAX Investigators. Percutaneous coronary intervention versus coronary-artery bypass grafting for severe coronary artery disease. N Engl J Med 2009;360:961–972.
- 5. Park SJ, Kim YH, Park DW, Yun SC, Ahn JM, Song HG, Lee JY, Kim WJ, Kang SJ, Lee SW, Lee CW, Park SW, Chung CH, Lee JW, Lim DS, Rha SW, Lee SG, Gwon HC, Kim HS, Chae IH, Jang Y, Jeong MH, Tahk SJ, Seung KB. Randomized trial of stents versus bypass surgery for left main coronary artery disease. N Engl J Med 2011;364:1718–1727.
- 6. Ahn JM, Roh JH, Kim YH, Park DW, Yun SC, Lee PH, Chang M, Park HW, Lee SW, Lee CW, Park SW, Choo SJ, Chung C, Lee J, Lim DS, Rha SW, Lee SG, Gwon HC, Kim HS, Chae IH, Jang Y, Jeong MH, Tahk SJ, Seung KB, Park SJ. Randomized trial of stents versus bypass surgery for left main coronary artery disease: 5-Year outcomes of the PRECOMBAT study. J Am Coll Cardiol 2015;65:2198–2206.
- Mohr FW, Morice MC, Kappetein AP, Feldman TE, Ståhle E, Colombo A, Mack MJ, Holmes DR Jr, Morel MA, Van Dyck N, Houle VM, Dawkins KD, Serruys PW. Coronary artery bypass graft surgery versus percutaneous coronary intervention in patients with three-vessel disease and left main coronary disease: 5-Year follow-up of the randomised, clinical SYNTAX trial. Lancet 2013;381:629–638.
- 8. Park SJ, Ahn JM, Kim YH, Park DW, Yun SC, Lee JY, Kang SJ, Lee SW, Lee CW, Park SW, Choo SJ, Chung CH, Lee JW, Cohen DJ, Yeung AC, Hur SH, Seung KB, Ahn TH, Kwon HM, Lim DS, Rha SW, Jeong MH, Lee BK, Tresukosol D, Fu GS, Ong TK, BEST Trial Investigators. Trial of everolimuseluting stents or bypass surgery for coronary disease. N Engl J Med 2015;372:1204–1212.

Catheterization and Cardiovascular Interventions DOI 10.1002/ccd. Published on behalf of The Society for Cardiovascular Angiography and Interventions (SCAI).

184 Chang et al.

- 9. Farkouh ME, Domanski M, Sleeper LA, Siami FS, Dangas G, Mack M, Yang M, Cohen DJ, Rosenberg Y, Solomon SD, Desai AS, Gersh BJ, Magnuson EA, Lansky A, Boineau R, Weinberger J, Ramanathan K, Sousa JE, Rankin J, Bhargava B, Buse J, Hueb W, Smith CR, Muratov V, Bansilal S, King S, 3rd Bertrand M, Fuster V, FREEDOM Trial Investigators. Strategies for multivessel revascularization in patients with diabetes. N Engl J Med 2012;367:2375–2384.
- 10. Kapur A, Hall RJ, Malik IS, Qureshi AC, Butts J, de Belder M, Baumbach A, Angelini G, de Belder A, Oldroyd KG, Flather M, Roughton M, Nihoyannopoulos P, Bagger JP, Morgan K, Beatt KJ. Randomized comparison of percutaneous coronary intervention with coronary artery bypass grafting in diabetic patients. 1-year results of the CARDia (Coronary Artery Revascularization in Diabetes) trial. J Am Coll Cardiol 2010;55: 432–440.
- 11. Buszman PE, Kiesz SR, Bochenek A, Peszek-Przybyla E, Szkrobka I, Debinski M, Bialkowska B, Dudek D, Gruszka A, Zurakowski A, Milewski K, Wilczynski M, Rzeszutko L, Buszman P, Szymszal J, Martin JL, Tendera M. Acute and late outcomes of unprotected left main stenting in comparison with surgical revascularization. J Am Coll Cardiol 2008;51:538–545.
- 12. Boudriot E, Thiele H, Walther T, Liebetrau C, Boeckstegers P, Pohl T, Reichart B, Mudra H, Beier F, Gansera B, Neumann FJ, Gick M, Zietak T, Desch S, Schuler G, Mohr FW. Randomized comparison of percutaneous coronary intervention with sirolimus-eluting stents versus coronary artery bypass grafting in unprotected left main stem stenosis. J Am Coll Cardiol 2011;57: 538–545.
- 13. Weintraub WS, Grau-Sepulveda MV, Weiss JM, O'Brien SM, Peterson ED, Kolm P, Zhang Z, Klein LW, Shaw RE, McKay C, Ritzenthaler LL, Popma JJ, Messenger JC, Shahian DM, Grover FL, Mayer JE, Shewan CM, Garratt KN, Moussa ID, Dangas GD, Edwards FH. Comparative effectiveness of revascularization strategies. N Engl J Med 2012;366:1467–1476.
- 14. Roques F, Nashef SA, Michel P, Gauducheau E, de Vincentiis C, Baudet E, Cortina J, David M, Faichney A, Gabrielle F, Gams E, Harjula A, Jones MT, Pintor PP, Salamon R, Thulin L. Risk factors and outcome in European cardiac surgery: Analysis of the EuroSCORE multinational database of 19,030 patients. Eur J Cardiothorac Surg 1999;15:816–822.
- 15. Weintraub WS, Grau-Sepulveda MV, Weiss JM, Delong ER, Peterson ED, O'Brien SM, Kolm P, Klein LW, Shaw RE, McKay C, Ritzenthaler LL, Popma JJ, Messenger JC, Shahian DM, Grover FL, Mayer JE, Garratt KN, Moussa ID, Edwards FH, Dangas GD. Prediction of long-term mortality after percutaneous coronary intervention in older adults: Results from the National Cardiovascular Data Registry. Circulation 2012;125:1501–1510.
- 16. Shahian DM, O'Brien SM, Sheng S, Grover FL, Mayer JE, Jacobs JP, Weiss JM, Delong ER, Peterson ED, Weintraub WS, Grau-Sepulveda MV, Klein LW, Shaw RE, Garratt KN, Moussa ID, Shewan CM, Dangas GD, Edwards FH. Predictors of longterm survival after coronary artery bypass grafting surgery: Results from the Society of Thoracic Surgeons Adult Cardiac Surgery Database (the ASCERT study). Circulation 2012;125: 1491–1500.
- Park SJ, Lee CW. Risk models for revascularization—the search continues. Nat Rev Cardiol 2012;9:316–318.
- Min SY, Park DW, Yun SC, Kim YH, Lee JY, Kang SJ, Lee SW, Lee CW, Kim JJ, Park SW, Park SJ. Major predictors of long-term clinical outcomes after coronary revascularization in patients with unprotected left main coronary disease: Analysis from the MAIN-COMPARE study. Circ Cardiovasc Interv 2010; 3:127–133.

- Criqui MH, Langer RD, Fronek A, Feigelson HS, Klauber MR, McCann TJ, Browner D. Mortality over a period of 10 years in patients with peripheral arterial disease. N Engl J Med 1992; 326:381–386.
- Eagle KA, Rihal CS, Foster ED, Mickel MC, Gersh BJ, The Coronary Artery Surgery Study (CASS) Investigators. Longterm survival in patients with coronary artery disease: Importance of peripheral vascular disease. J Am Coll Cardiol 1994; 23:1091–1095.
- 21. The Bypass Angioplasty Revascularization Investigation (BARI) Investigators. Comparison of coronary bypass surgery with angioplasty in patients with multivessel disease. N Engl J Med 1996;335:217–225.
- 22. Kernis SJ, Harjai KJ, Stone GW, Grines LL, Boura JA, Yerkey MW, O'Neill W, Grines CL. The incidence, predictors, and outcomes of early reinfarction after primary angioplasty for acute myocardial infarction. J Am Coll Cardiol 2003;42:1173–1177.
- 23. Bhatt DL, Eagle KA, Ohman EM, Hirsch AT, Goto S, Mahoney EM, Wilson PW, Alberts MJ, D'Agostino R, Liau CS, Mas JL, Röther J, Smith SC Jr, Salette G, Contant CF, Massaro JM, Steg PG, REACH Registry Investigators. Comparative determinants of 4-year cardiovascular event rates in stable outpatients at risk of or with atherothrombosis. Jama 2010;304:1350–1357.
- 24. Chaitman BR, Hardison RM, Adler D, Gebhart S, Grogan M, Ocampo S, Sopko G, Ramires JA, Schneider D, Frye RL, Bypass Angioplasty Revascularization Investigation 2 Diabetes (BARI 2D) Study Group. The Bypass Angioplasty Revascularization Investigation 2 Diabetes randomized trial of different treatment strategies in type 2 diabetes mellitus with stable ischemic heart disease: Impact of treatment strategy on cardiac mortality and myocardial infarction. Circulation 2009;120:2529–2540.
- 25. Valgimigli M, Serruys PW, Tsuchida K, Vaina S, Morel MA, van den Brand MJ, Colombo A, Morice MC, Dawkins K, de Bruyne B, Kornowski R, de Servi S, Guagliumi G, Jukema JW, Mohr FW, Kappetein AP, Wittebols K, Stoll HP, Boersma E, Parrinello G, ARTS II. Cyphering the complexity of coronary artery disease using the syntax score to predict clinical outcome in patients with three-vessel lumen obstruction undergoing percutaneous coronary intervention. Am J Cardiol 2007;99: 1072–1081.
- 26. Serruys PW, Farooq V, Vranckx P, Girasis C, Brugaletta S, Garcia-Garcia HM, Holmes DR Jr, Kappetein AP, Mack MJ, Feldman T, Morice MC, Ståhle E, James S, Colombo A, Pereda P, Huang J, Morel MA, Van Es GA, Dawkins KD, Mohr FW, Steyerberg EW. A global risk approach to identify patients with left main or 3-vessel disease who could safely and efficaciously be treated with percutaneous coronary intervention: The SYN-TAX Trial at 3 years. JACC Cardiovasc Interv 2012;5:606–617.
- 27. Holzhey DM, Luduena MM, Rastan A, Jacobs S, Walther T, Mohr FW, Falk V. Is the syntax score a predictor of long-term outcome after coronary artery bypass surgery? Heart Surg Forum 2010;13:E143–E148.
- 28. Stone GW, Sabik JF, Serruys PW, Simonton CA, Généreux P, Puskas J, Kandzari DE, Morice MC, Lembo N, Brown WM 3rd, Taggart DP, Banning A, Merkely B, Horkay F, Boonstra PW, van Boven AJ, Ungi I, Bogáts G, Mansour S, Noiseux N, Sabaté M, Pomar J, Hickey M, Gershlick A, Buszman P, Bochenek A, Schampaert E, Pagé P, Dressler O, Kosmidou I, Mehran R, Pocock SJ, Kappetein AP, EXCEL Trial Investigators. Everolimus-Eluting Stents or Bypass Surgery for Left Main Coronary Artery Disease. N Engl J Med 2016;375:2223– 2235.
- 29. Mäkikallio T, Holm NR, Lindsay M, Spence MS, Erglis A, Menown IB, Trovik T, Eskola M, Romppanen H, Kellerth T,

Catheterization and Cardiovascular Interventions DOI 10.1002/ccd.

Published on behalf of The Society for Cardiovascular Angiography and Interventions (SCAI).

Predictors of Outcomes After Coronary Revascularization 185

Ravkilde J, Jensen LO, Kalinauskas G, Linder RB, Pentikainen M, Hervold A, Banning A, Zaman A, Cotton J, Eriksen E, Margus S, Sørensen HT, Nielsen PH, Niemelä M, Kervinen K, Lassen JF, Maeng M, Oldroyd K, Berg G, Walsh SJ, Hanratty CG, Kumsars I, Stradins P, Steigen TK, Fröbert O, Graham AN, Endresen PC, Corbascio M, Kajander O, Trivedi U, Hartikainen J, Anttila V, Hildick-Smith D, Thuesen L, Christiansen EH, NOBLE Study Investigators. Percutaneous coronary angioplasty versus coronary artery bypass grafting in treatment of unprotected left main stenosis (NOBLE): A prospective, randomised, open-label, non-inferiority trial. Lancet 2016;388:2743–2752.

- 30. Bangalore S, Guo Y, Samadashvili Z, Blecker S, Xu J, Hannan EL. Revascularization in Patients with Multivessel Coronary Artery Disease and Chronic Kidney Disease: Everolimus-Eluting Stents Versus Coronary Artery Bypass Graft Surgery. J Am Coll Cardiol 2015;66:1209–1220.
- 31. Diener HC, Bogousslavsky J, Brass LM, Cimminiello C, Csiba L, Kaste M, Leys D, Matias-Guiu J, Rupprecht HJ, MATCH Investigators. Aspirin and clopidogrel compared with clopidogrel alone after recent ischemic stroke or transient ischemic attack in high-risk patients (MATCH): Randomised, double-blind, placebo-controlled trial. Lancet 2004;364:331–337.

- 32. Mahaffey KW, Hager R, Wojdyla D, White HD, Armstrong PW, Alexander JH, Tricoci P, Lopes RD, Ohman EM, Roe MT, Harrington RA, Wallentin L. Meta-analysis of intracranial hemorrhage in acute coronary syndromes: Incidence, predictors, and clinical outcomes. J Am Heart Assoc 2015;4:e001512.
- 33. Wiviott SD, Braunwald E, McCabe CH, Montalescot G, Ruzyllo W, Gottlieb S, Neumann FJ, Ardissino D, De Servi S, Murphy SA, Riesmeyer J, Weerakkody G, Gibson CM, Antman EM, TRITON-TIMI 38 Investigators. Prasugrel versus clopidogrel in patients with acute coronary syndromes. N Engl J Med 2007; 357:2001–2015.
- 34. Morrow DA, Braunwald E, Bonaca MP, Ameriso SF, Dalby AJ, Fish MP, Fox KA, Lipka LJ, Liu X, Nicolau JC, Ophuis AJ, Paolasso E, Scirica BM, Spinar J, Theroux P, Wiviott SD, Strony J, Murphy SA, TRA 2P–TIMI 50 Steering Committee and Investigators. Vorapaxar in the second prevention of atherothrombotic events. N Engl J Med 2012; 366:1404– 1413.
- 35. Müller-Riemenschneider F, Holmberg C, Rieckmann N, Kliems H, Rufer V, Müller-Nordhorn J, Willich SN. Barriers to routine risk-score use for healthy primary care patients: Survey and qualitative study. Arch Intern Med 2010;170:719–724.